Health Reform: How are WE Doing?

Len M. Nichols, Ph.D.

Center for Health Policy Research and Ethics

Grantmakers In Health
Washington, DC
November 6, 2014



Where Innovation Is Tradition

Overview

ACA Dashboard

Regional Coverage Trends

Implications for Health Centers

Implications for our future



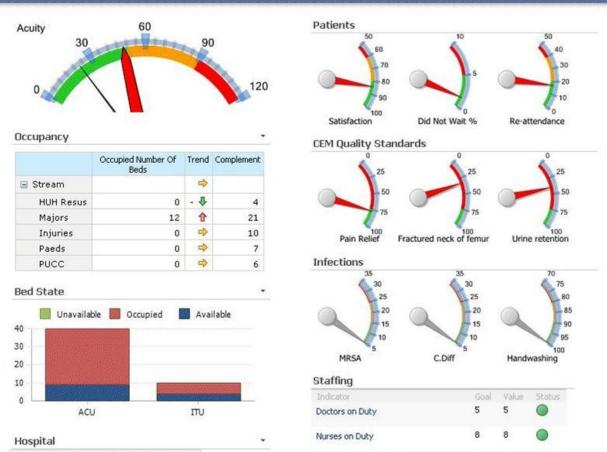


Clinical Dashboard

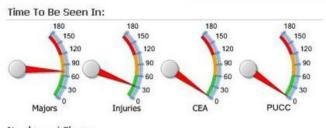
Search

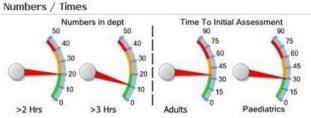
1

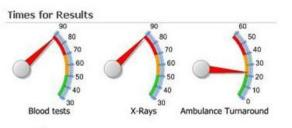


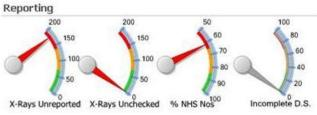


Clerical Staff on Duty









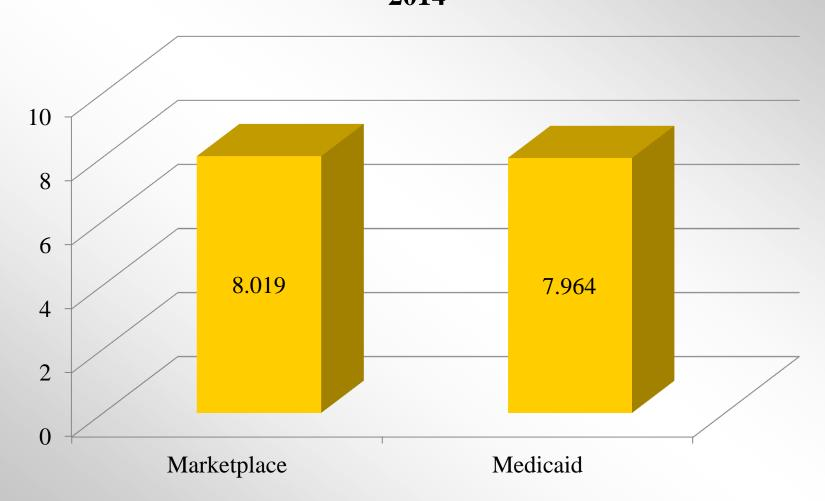
0	AND THE RESIDENCE OF THE PARTY	Assemble and the contraction	
ACU	ΠU		
Hospital			
DIM BED COMP Bed Occ	FACT AE BEDS Count		
Available	320		
Occupied	510		
Unavailable	34		

What Metrics for ACA?

- Coverage expansion/uninsured reduction
- Cost growth
 - >NHE
 - > Federal spending
 - > Household spending
- Quality
- Health



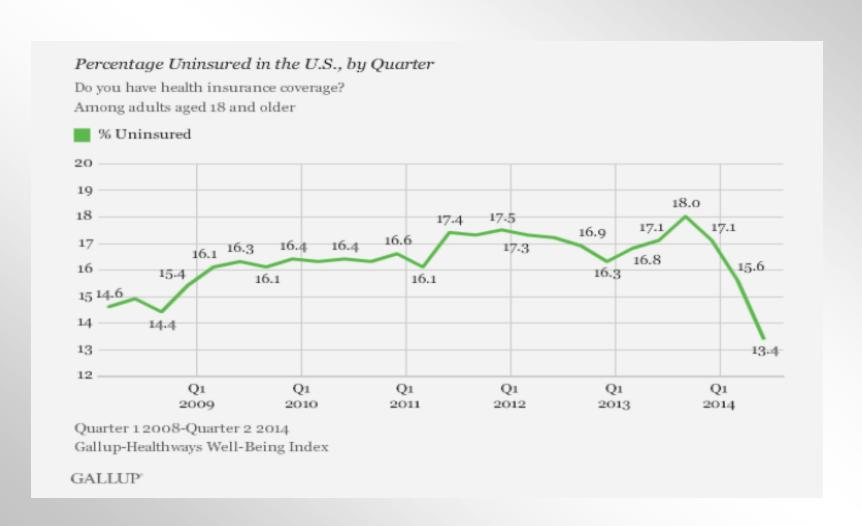
Newly Covered by Source, US millions 2014



Source: Kaiser Family Foundation, based on ASPE data.

Percentage of Uninsured Americans Now Lowest on Record

The percentage of Americans without health insurance takes another significant decline.

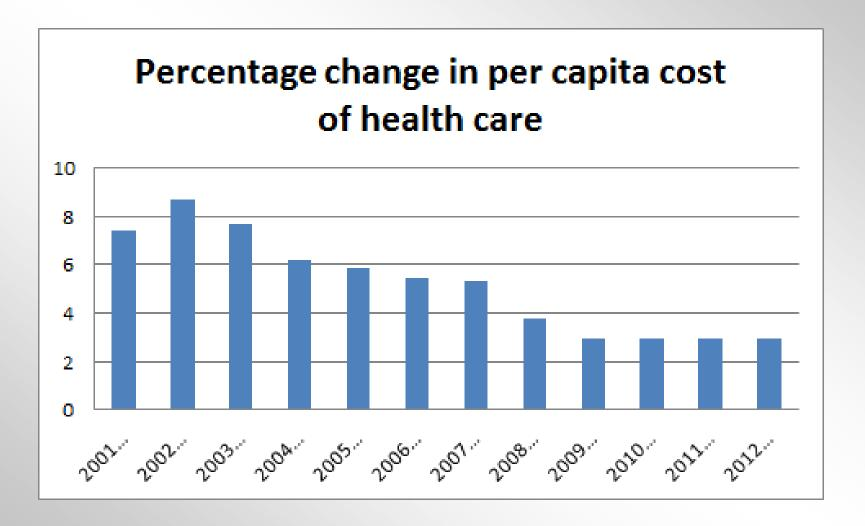


What Metrics for ACA?

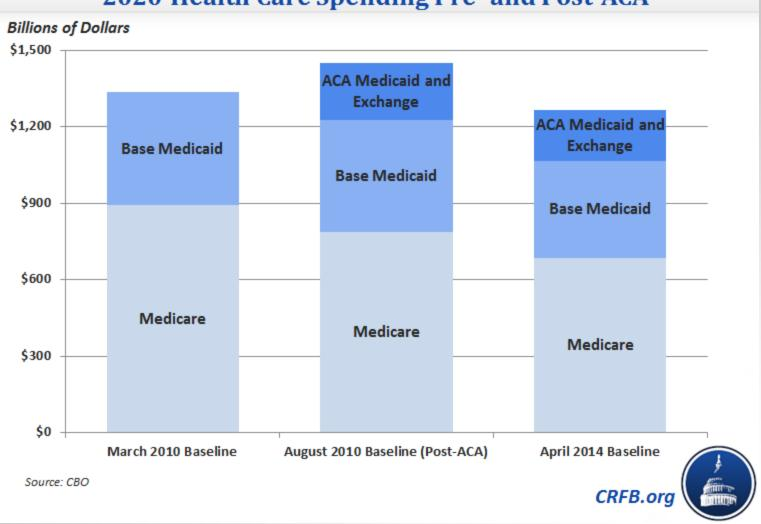
- Coverage expansion/uninsured reduction
- Cost growth
 - >NHE
 - > Federal spending
 - > Household spending



Cost growth is coming down

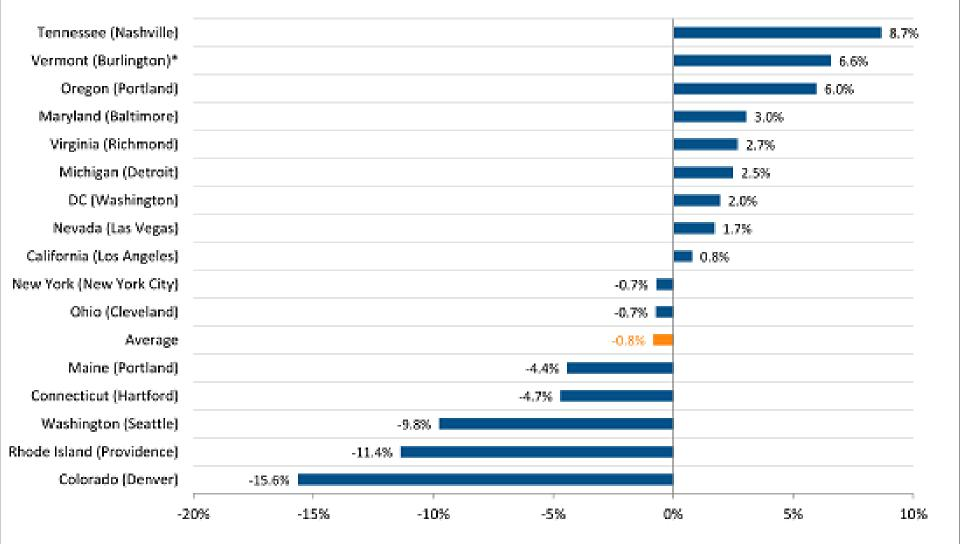






Silver Premium Percent Change from 2014 to 2015

Second-lowest-cost silver before tax credits, where 2015 filings are available as of September 3, 2014



Source: Kaiser Family Foundation analysis of insurance company rate filings to state regulators for 2015 Marketplace premiums. **Notes**: Vermont rates do not reflect modifications from the state's review (2015 rates were lowered on September 2, but final filings are not yet available). Filings in CA, CO, CT, MD, MI, OH, OR, RI, TN, and most of WA are final; other state's filings are still preliminary and may be subject to change. Premium changes are at the rating area level (groups of neighboring counties) and some plans may not be available in all cities or counties within the rating area.

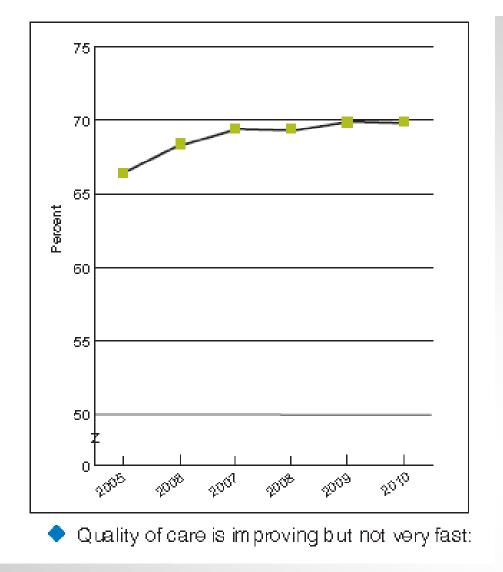


What Metrics for ACA?

- Coverage expansion/uninsured reduction
- Cost growth
 - >NHE
 - > Federal spending
 - > Household spending
- Quality

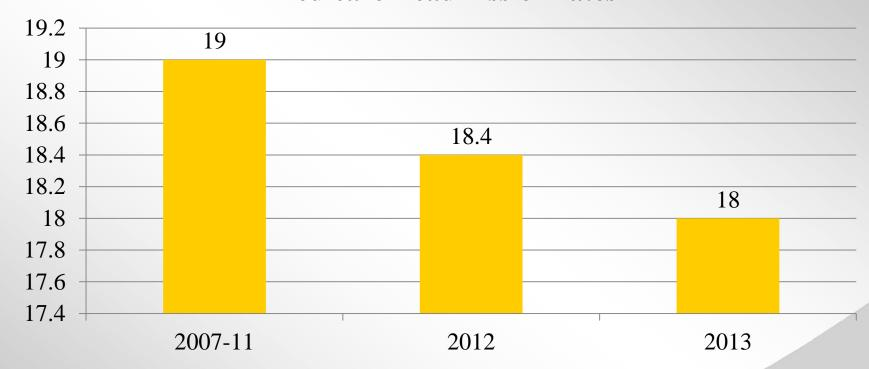


Figure H.1. Average proportion of recommended care received across a panel of quality of care measures, 2005-2010



Quality is Improving . . . slowly

Medicare Readmission rates





Quality Getting Better due to ACA?

2014

Medicare Fines 2,610 Hospitals In Third Round Of Readmission Penalties

2013

Armed With Bigger Fines, Medicare To Punish 2,225 Hospitals For Excess Readmissions

What Metrics for ACA?

- Coverage expansion/uninsured reduction
- Cost growth
 - >NHE
 - > Federal spending
 - > Household spending
- Quality
- Health



Health Reform and Healthy People Initiative

The passage of the Jonathan E. Fielding, MD, MPH, Steven Teutsch, MD, MPH, and Howard Koh, MD, MPH

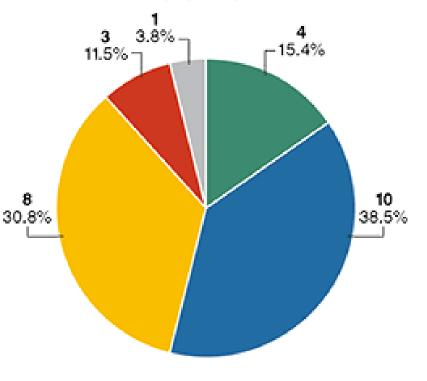
Affordable Care Act builds



Source. Reproduced from the Secretary's Advisory Committee on National Health Promotion and Disease Prevention Objectives for 2020. Phase I report recommendations for the frame work and format of Healthy People 2020; 2008 (http://healthypeople.gov/hp2020/advisory/Phasel/Phasel.pdf).

Status of the 26 HP2020 Leading Health Indicators

March 2014



Obesity
Vegetable eating
A1c control
Binge drinking
Adol. Smoking

NO CHANGE?

Target Met

Improving

Little or no detectable change

Getting worse

Baseline data only


Worse?

Suicide Adol. Depress. Visits to dentist

Overall Grade So Far?

Category	Grade as of 10/14	What to watch
COVERAGE	B+	Expansion in 2015
COST	В	OOP and premiums in 2015
QUALITY	C+	PQI Admissions
HEALTH	C	Obesity, chronic incidence
OVERALL	B-	Spread and depth of reform








Lots of stuff has been called "socialism"

- "The crown jewel of the socialist welfare state in America is Social Security."
- "The American Medical Association said today that it was placing an advertisement in 100 newspapers to make its position clear on its opposition to Medicare. The advertisement calls Medicare 'the beginning of socialized medicine."




From Poolesville, MD 1954







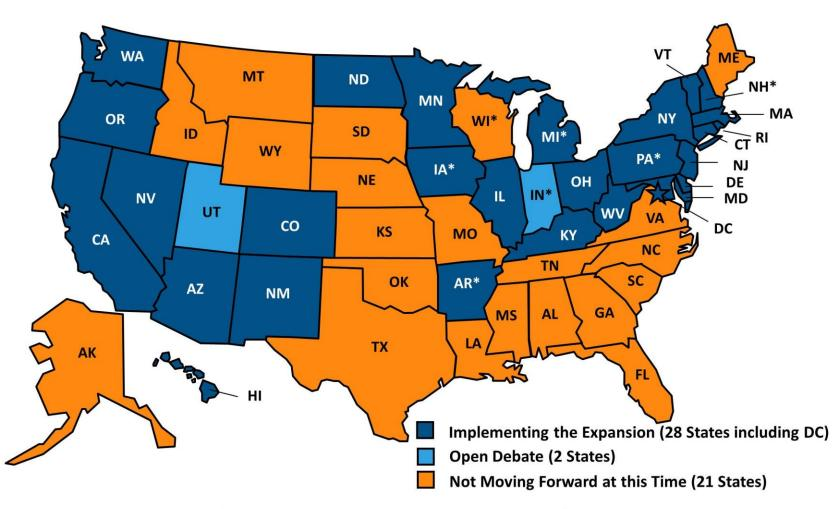
We've been having this debate a very long time...



Ron Chernow

Jon Meachem

Current Status of State Medicaid Expansion Decisions

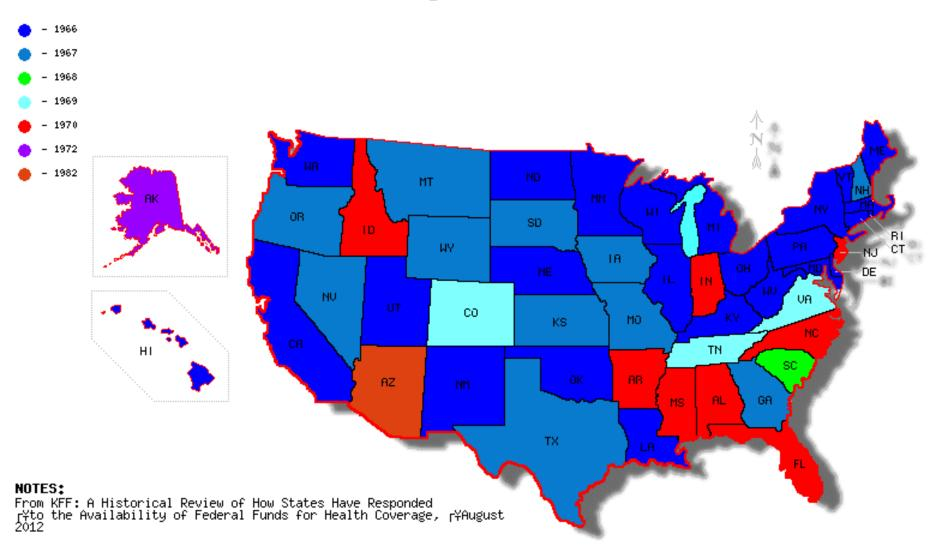


NOTES: Data are as of August 28, 2014. *AR, IA, MI, and PA have approved Section 1115 waivers for Medicaid expansion. In PA, coverage will begin in January 2015. NH is implementing the Medicaid expansion, but the state plans to seek a waiver at a later date. IN has a pending waiver to implement the Medicaid expansion. WI amended its Medicaid state plan and existing Section 1115 waiver to cover adults up to 100% FPL in Medicaid, but did not adopt the expansion.

SOURCES: Current status for each state is based on data from the Centers for Medicare and Medicaid Services, available here, and KCMU analysis of current state activity on Medicaid expansion.



When States Created Their Medicaid Programs



Implications for Philanthropy

- Uninsured are still (and will always be) a large population
 - Enrollment assistance more important now than in 2014
 - ➤If ACA wildly successful, uninsured in 2020 will not be US citizens
- Pay reform not going away and must "work"
 - ➤ VBP is coming to Medicaid
 - ➤ Integrating behavioral health VERY important
 - ➤ Data/documentation VERY important
- Non-partisan conversations essential
 - > You Don't have be to neutral to be objective